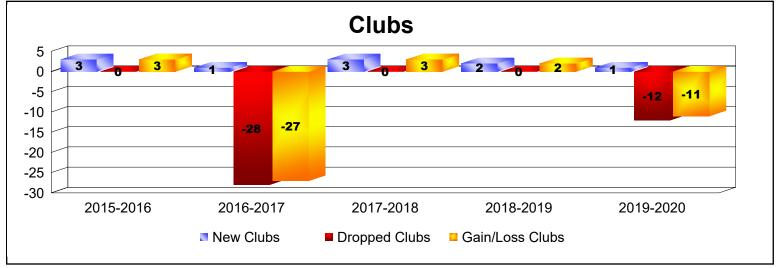
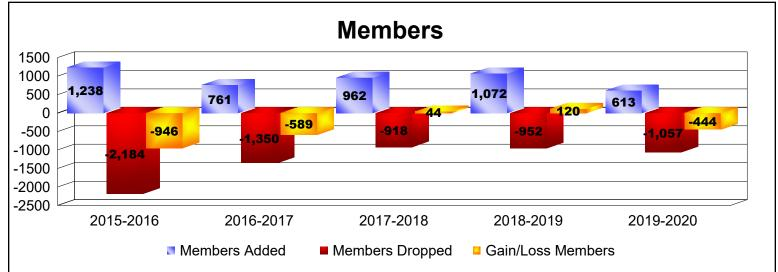
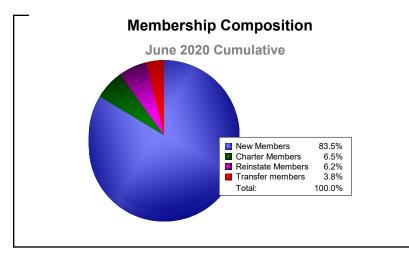
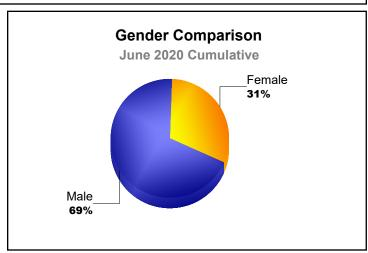
District 300 G2 As of June 2020 Cumulative

Year	New Clubs	Dropped Clubs	Gain/ Loss Clubs	New Members	Charter Members	Reinstate Members	Transfer Members	Total Member Added	Total Members Dropped	Gain/ Loss Members
2015-2016	3	0	3	1074	103	40	21	1238	-2184	-946
2016-2017	1	-28	-27	639	57	49	16	761	-1350	-589
2017-2018	3	0	3	815	113	16	18	962	-918	44
2018-2019	2	0	2	935	89	28	20	1072	-952	120
2019-2020	1	-12	-11	512	40	38	23	613	-1057	-444
Average	2	-8	-6	795	80	34	20	929	-1292	-363









MBR0065 Page 1 of 1 7/7/2020 3:43:18AM